# Patient Care Plus™

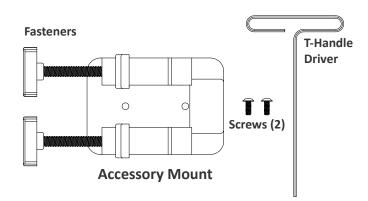
### Important Before You Start: THIS IS AN ACCESSORY "QUICK SET-UP" GUIDE ONLY

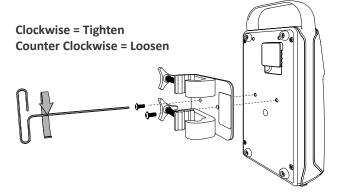
Please refer to the Operation / Service Technical Manual for full System set-up and usage instructions. Failure to carefully read and follow all instructions and safety information may result in decreased product performance or injury.

### **Assembly Steps:**

- Remove components from their individual packaging containers.
- 2. Place Controller with rubber feet facing up on a flat, stable surface, away from any edges to prevent fall damage.
- Use the supplied T-handle driver and Screws (2) to fasten the Accessory Mount to the Controller. (DO NOT OVERTIGHTEN)

**OPTIONAL:** The Accessory Mount can be assembled with either "left" or "right" handed clamp orientation. (User Preference)





Contents: Model C2-9001 IV Pole Mounting Kit

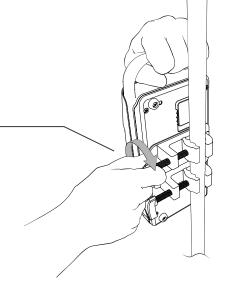
STEP 3: Assemble to Controller (2 screws)

## Controller Installation: Attachment to customer IV Pole (NOT included)

- Ensure Controller is powered "OFF" with the Surface and Power Cord disconnected.
- Secure the IV Pole (if needed) to prevent it from rolling away during installation.
- Grip the controller handle and position it against the pole at the desired install height. 6.
- With pole centered between the clamps as shown, tighten both fasteners to secure the Controller. (Clockwise Turn = Tighten / Counter Clockwise Turn = Loosen)
- Use a slight pull downward to ensure the Controller is secure.

#### NOTE:

It is the responsibility of the user to properly clean and disinfect the System prior to patient use. (See Section 7 Cleaning Procedure of the Operation / Service Technical **Manual** for a list of approved / unapproved cleaners.)



STEP 7: Tighten to secure Controller

**Corporate Headquarters:** Manufacturer:

Raye's, Inc, d/b/a Sizewise Manufacturing, 252 Mariah Circle, Corona, CA 92879 Tel: +1(888)208-4599 agilitihealth.com/contact

Agiliti Health, Inc, 11095 Viking Drive, Suite 300, Eden Prairie, MN 55344 Tel: +1(800)847-7368

**Technical and Warranty Support:** 

agilitihealth.com/contact Tel: +1(888)559-3641 agilitihealth.com/product/patient-care-plus





Sales:

Website: