

Installation Guide: C2-9001 (Mount - IV Pole Kit)

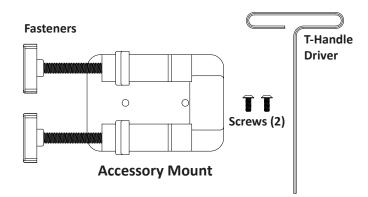
Important Before You Start: THIS IS AN ACCESSORY "QUICK SET-UP" GUIDE ONLY

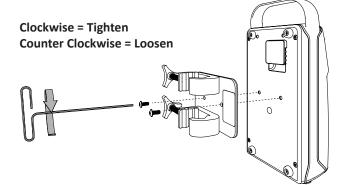
Please refer to the *Dabir Operation / Service Technical Manual* for full System set-up and usage instructions. Failure to carefully read and follow all instructions and safety information may result in decreased product performance or injury.

Assembly Steps:

- 1. Remove components from their individual packaging containers.
- 2. Place Controller with rubber feet facing up on a flat, stable surface, away from any edges to prevent fall damage.
- 3. Use the supplied T-handle driver and Screws (2) to fasten the Accessory Mount to the Controller. (DO NOT OVERTIGHTEN)

OPTIONAL: The Accessory Mount can be assembled with either "left" or "right" handed clamp orientation. (User Preference)





Contents: Model C2-9001 IV Pole Mounting Kit

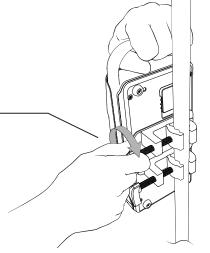
STEP 3: Assemble to Controller (2 screws)

Controller Installation: Attachment to customer IV Pole (NOT included)

- 4. Ensure Controller is powered "OFF" with the Surface and Power Cord disconnected.
- 5. Secure the IV Pole (if needed) to prevent it from rolling away during installation.
- 6. Grip the controller handle and position it against the pole at the desired install height.
- 7. With pole centered between the clamps as shown, tighten both fasteners to secure the Controller. (Clockwise Turn = Tighten / Counter Clockwise Turn = Loosen)
- 8. Use a slight pull downward to ensure the Controller is secure.

NOTE:

It is the responsibility of the user to properly clean and disinfect the System prior to patient use. (See Section 7 Cleaning Procedure of the *Dabir Operation / Service Technical Manual* for a list of approved / unapproved cleaners.)



STEP 7: Tighten to secure Controller

Corporate Headquarters, Sales & Manufacturing:

Dabir Surfaces, Inc., 7447 West Wilson Ave., Harwood Heights, IL 60706, USA, www.dabir-surfaces.com Sales Inquiries: sales@dabir-surfaces.com, Tel: +1(888)559-3641

Technical Support: support@dabir-surfaces.com, Tel: +1(888)559-3642

PATENT: www.dabir-surfaces.com/patents

Distributor (North America): STERIS Corporation, Customer Service, Tel: +1(800)548-4873, Fax: +1(440)639-4450; Service Support, Tel: +1(800)333-8828 Authorized European Rep: Emergo Europe, Westervoortsedijk 60, 6827 AT Arnhem, The Netherlands







